

### INSTRUCTIONS

#### LEVEL 1

START

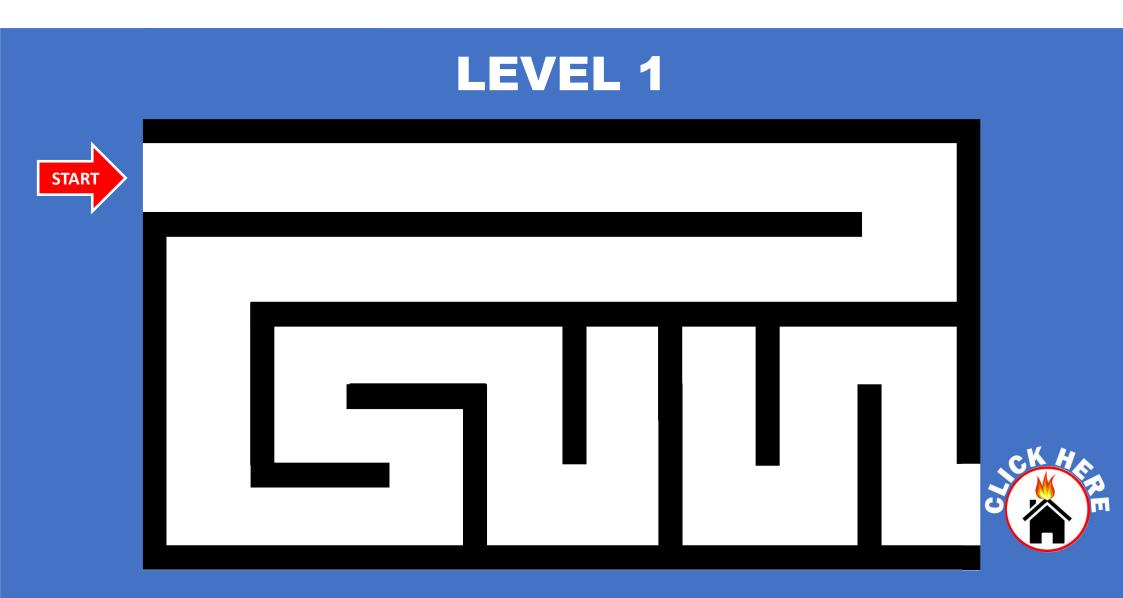
MOVE YOUR COMPUTER MOUSE THROUGH THE HOUSE WITHOUT TOUCHING ANY WALLS.

CLICK ON THE PICTURE OF THE HOUSE AT THE END TO PUT THE FIRE OUT AND MOVE TO THE NEXT LEVEL.

IF YOU TOUCH ANY WALLS A MESSAGE WILL FLASH UP AND THE GAME WILL STOP. CLICK ON THE RED BUTTON TO RESTART THAT LEVEL FROM THE BEGINNING.

PRESS THE ESCAPE BUTTON TO LEAVE THE GAME







# YOU ARE A WINNER!

**LEVEL 2 INSTRUCTIONS** 

GO TO NEXT LEVEL

START

### INSTRUCTIONS

#### LEVEL 2

START


MOVE YOUR COMPUTER MOUSE THROUGH THE HOUSE WITHOUT TOUCHING ANY WALLS. STAY LOW TO AVOID THE SMOKE.

CLICK ON THE PICTURE OF THE HOUSE AT THE END TO PUT THE FIRE OUT AND MOVE TO THE NEXT LEVEL.

IF YOU TOUCH THE WALLS OR SMOKE A MESSAGE WILL FLASH UP AND THE GAME WILL STOP. CLICK ON THE RED BUTTON TO RESTART THAT LEVEL FROM THE BEGINNING.

PRESS THE ESCAPE BUTTON TO LEAVE THE GAME







# YOU ARE A WINNER!

LEVEL 3 INSTRUCTIONS

GO TO NEXT LEVEL

START

### INSTRUCTIONS

#### LEVEL 3

START

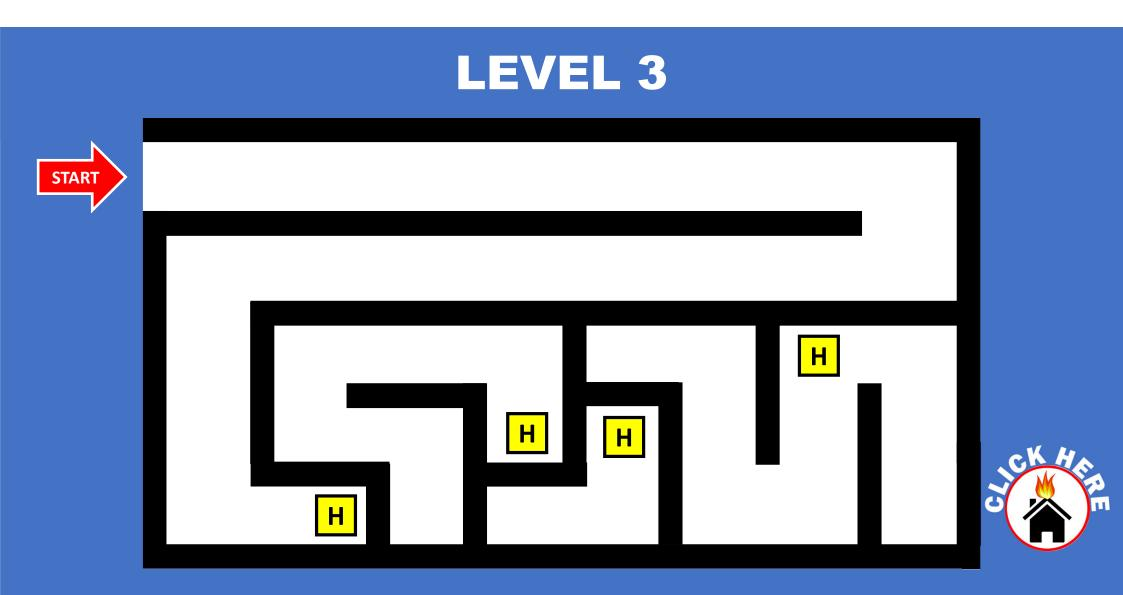
MOVE YOUR COMPUTER MOUSE THROUGH THE HOUSE WITHOUT TOUCHING ANY WALLS. STAY LOW TO AVOID THE SMOKE. CLICK THE HYDRANT SIGN TO FIND AN AXE TO BREAK THE DOOR OPEN.

CLICK ON THE PICTURE OF THE HOUSE AT THE END TO PUT THE FIRE OUT.

IF YOU TOUCH THE WALLS OR SMOKE A MESSAGE WILL FLASH UP AND THE GAME WILL STOP. CLICK ON THE RED BUTTON TO RESTART THAT LEVEL FROM THE BEGINNING.

PRESS THE ESCAPE BUTTON TO LEAVE THE GAME







# YOU ARE A WINNER!